

# Weekly Market Report

Monday, 03 June 2019

### Market Review and Outlook

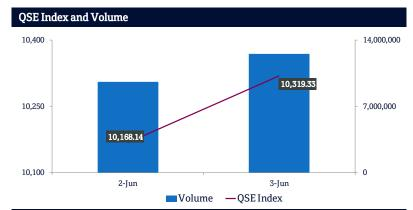
The Qatar Stock Exchange (QSE) Index increased by 46.32 points or 0.45% during the trading week to close at 10,319.33. Market capitalization receded by 0.1% to QR567.7 billion (bn) versus QR568.1bn the previous trading week. Of the 46 listed companies, 20 companies ended the week higher, while 20 declined and 6 remained unchanged. Qatar Islamic Insurance (QISI) was the best performing stock for the week with a gain of 10.6% on a trading volume of 83.3 thousand (k) shares. On the other hand, Mannai Corp. (MCCS) was the worst performing stock for the week with a decline of 2.7% on 16.2k shares traded.

Commercial Bank of Qatar (CBQK), Qatar Islamic Bank (QIBK) and Masraf Al Rayan (MARK) were the primary contributors to the weekly index gain. CBQK was the biggest contributor to the index's weekly increase, adding 24.4 points to the index. QIBK was the second biggest contributor to the mentioned gain, contributing 21.4 points to the index. Moreover, MARK tacked on 20.1 points to the index.

Trading value during the week decreased by 87.2% to QR0.64bn versus QR4.96bn in the prior week. The Banks & Financial Services sector led the trading value during the week, accounting for 54.7% of the total trading value. The Industrials sector was the second biggest contributor to the overall trading value, accounting for 17.6% of the total. QNB Group (QNBK) was the top value traded stock during the week with total traded value of QR226.8mn.

Trading volume decreased by 89.0% to reach 22.2mn shares versus 202.7mn shares in the prior week. The number of transactions fell by 78.0% to 14,937 transactions versus 68,041 transactions in the prior week. The Real Estate sector led the trading volume, accounting for 42.2%, followed by the Banks & Financial Services sector which accounted for 22.3% of the overall trading volume. Ezdan Holding Group (ERES) was the top volume traded stock during the week with 8.4mn shares.

Foreign institutions remained bullish with net buying of QR188.6mn vs. net buying of QR907.6mn in the prior week. Qatari institutions remained bearish with net selling of QR89.0mn vs. net selling of QR668.7mn in the week before. Foreign retail investors remained negative with net selling of QR11.0mn vs. net selling of QR133.4mn in the prior week. Qatari retail investors remained bearish with net selling of QR88.5mn vs. net selling of net selling of QR105.5mn the week before. Foreign institutions have bought (net basis) ~\$941mn worth of Qatari equities in 2019.



Market Indicators	Week ended June 03, 2019	Week ended May 30, 2019	Chg. %
Value Traded (QR mn)	637.0	4,960.9	(87.2)
Exch. Market Cap. (QR mn)	567,688.8	568,078.3	(0.1)
Volume (mn)	22.2	202.7	(89.0)
Number of Transactions	14,937	68,041	(78.0)
Companies Traded	46	46	_
Market Breadth	20:20	30:13	-

Market Indices	Close	WTD%	MTD%	YTD%
Total Return	18,988.43	0.5	0.5	4.6
ALL Share Index	3,051.54	0.2	0.2	(0.9)
Banks and Financial Services	3,987.52	0.5	0.5	4.1
Industrials	3,215.19	(0.1)	(0.1)	0.0
Transportation	2,431.48	1.2	1.2	18.1
Real Estate	1,564.11	(0.9)	(0.9)	(28.5)
Insurance	3,070.42	0.9	0.9	2.1
Telecoms	891.96	(0.5)	(0.5)	(9.7)
Consumer Goods & Services	7,778.37	(0.2)	(0.2)	15.2
Al Rayan Islamic Index	4,018.22	0.6	0.6	3.4

#### Weekly Index Performance 6.0% 4.7% 4.0% 1.2% 2.0% 0.7% 0.5% 0.2% 0.1% 0.0% (0.2%)(2.0%)Bahrain Kuwait Saudi Arabia# (QSE)

Regional Indices	Close	WTD%	MTD%	YTD%	Weekly Exchange Traded Value (\$ mn)	Exchange Mkt. Cap. (\$ mn)	TTM P/E**	P/B**	Dividend Yield
Qatar*	10,319.33	0.5	0.5	0.2	174.31	155,887.3	14.5	1.6	4.2
Dubai#	2,620.33	1.2	(5.3)	3.6	56.11	95,039.7	11.4	1.0	5.1
Abu Dhabi#	5,003.59	4.7	(4.8)	1.8	102.66	139,271.4	14.5	1.5	5.0
Saudi Arabia#	8,516.48	(0.2)	(8.5)	8.8	726.37	533,344.0	19.5	1.9	3.5
Kuwait	4,767.42	0.7	0.7	0.6	137.70	32,789.8	14.5	0.9	3.9
Oman	3,941.82	0.2	0.2	(8.8)	4.12	17,151.8	7.8	0.8	7.0
Bahrain	1,434.62	0.1	0.1	7.3	4.52	22,264.5	10.5	0.9	5.3

Source: Bloomberg, country exchanges and Zawya (\*\* Trailing Twelve Months; \* Value traded (\$ mn) do not include special trades, if any; \*Data as of May 30, 2019)

# Stock Split Dates for Listed Qatari Companies

D-7D-1	Co	Contra		
Day / Date	1	2	3	Sector
Sunday 09/06/2019	CBQK	QFBQ		
Monday 10/06/2019	KCBK	DBIS	QOIS	Dealdonad
Tuesday 11/06/2019	QIIK	NLCS	1	Banking and
Wednesday 12/06/2019	QNBK	ABQK	IHGS	Financial Services
Thursday 13/06/2019	QIBK	DHBK		
Sunday 16/06/2019	MARK			1
Monday 17/06/2019	MERS	MCCS		1
Tuesday 18/06/2019	WDAM	ZHCD	QGMD	Consumer Goods &
Wednesday 19/06/2019	QFLS	MCGS		Services
Thursday 20/06/2019	SIIS	QCFS		
Sunday 23/06/2019	MPHC	IGRD		
Monday 24/06/2019	QIGD	AHCS	QNCD	1
Tuesday 25/06/2019	IQCD	QIMD		Industrial
Wednesday 26/06/2019	QEWS	GISS		
Thursday 27/06/2019	QISI	QATI		**********
Sunday 30/06/2019	DOHI	QGRI	AKHI	Insurance
Monday 01/07/2019	BRES	ERES		Deel Fetate
Tuesday 02/07/2019	UDCD	MRDS		Real Estate
Wednesday 03/07/2019	VFQS	ORDS		Telecoms
Thursday 04/07/2019	QGTS	GWCS	QNNS	Transport/Logistics
Sunday 07/07/2019	QETF	QATR	QAMC	ETFs and QAMCO

Source: Qatar Stock Exchange (QSE)

### News

## **Economic News & Market News**

- QSE announces Eid Al-Fitr holiday for 2019 Qatar Stock Exchange (QSE) announced Eid Al-Fitr holiday will be three working Days, starting from June 4, 2019 until June 6, 2019. The market will resume work on June 9, 2019. This is based on the instructions received from the Qatar Financial Markets Authority (QFMA). Wishing you Eid Mubarak! (QSE)
- QIGD postpones its EGM due to lack of quorum Qatari Investors Group (QIGD) announced that the necessary quorum for the Extraordinary General Assembly Meeting (EGM), which was scheduled on May 29, 2019, has not been met. Therefore, subject to Article 139 of the companies Law and Article 58 of the company statute, an invitation for a third meeting shall be made after thirty days from the date of the second meeting. (QSE)
- Qatar's April M2 money supply falls most since 2016 Qatar M2 money supply fell 3.1% in April, the largest fall since January 2016, according to figure published by the Qatar Central Bank. The fall was largely due to a drop in foreign currency deposits, down 13.8% in the month to QR153.9bn from QR178.5bn in March. (Bloomberg)
- QIA leads more than \$500mn equity financing in US online lending entity, SoFi – The Qatar Investment Authority (QIA) has led a more than \$500mn equity financing in SoFi, an online lending entity in the US. The San Francisco-based company plans to use the funds to continue to invest in its rapid rate of innovation and growth, fulfilling its mission to help SoFi members achieve financial independence to realize their

- ambitions. The investment round values SoFi at \$4.3bn on a 'pre-money' basis and further strengthens SoFi's balance sheet to total capital of \$2.3bn. The QIA invested alongside existing investors and SoFi Chief Executive, Anthony Noto. "We strongly believe in SoFi's approach, and their dedication to build a transformational financial platform that is rapidly disrupting consumer finance," said Mansoor Al-Mahmoud, CEO of the QIA. Finding that SoFi's team has a clear long-term vision for their business, he said the QIA is proud to be the partners and support SoFi on its journey as part of the broader strategic investments in technology. Qatar's sovereign wealth fund finds immense potential in the technology sector and therefore has been focusing more on its investing in companies in the TMT sector. (Gulf-Times.com)
- Qatar's real estate transactions stood at QR312,180,168 between May 19 to May 23 The trading volume of registered real estate between May 19 to May 23 at the Ministry of Justice's real estate registration department stood at QR312,180,168. The department's weekly report stated that the trading included empty lands, residential units, residential buildings and multipurpose empty lands. (Gulf-Times.com)
- Qatari ports see strong growth in first quarter Qatar's
  maritime sector has delivered strong performance in the first
  quarter of this year. Hamad Port, Ruwais Port and Doha Port
  have registered all-round growth in cargo and passenger traffic
  during January March quarter of 2019, showing the robustness
  of Qatar's maritime sector. The ports handled 110,938 tons of

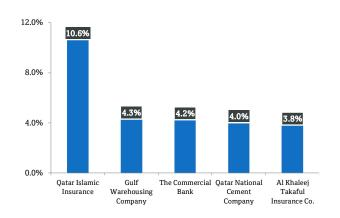
building materials during the first quarter, reflecting 37% growth, compared to same quarter last year. The ports received 321,345 containers during the first quarter of 2019, registering 3% increase over the same period of 2018. Number of cruise passengers also increased as Doha Port witnessed arrival of 89,188 passengers during the quarter, showing a massive growth of 99% compared to the first quarter of last year. The ports handled 17,141 units of vehicles, while 227,554 tons of general cargo during the first quarter. The ports handled 235,053 livestock during the quarter. A total of 958 ships called at these ports during the first quarter of 2019. (Peninsula Qatar)

- Qatar receives record number of cruise tourists Qatar's tourism sector witnessed visitors boom in the last season as Doha Port welcomed record number of passengers in 2018-19 season. Doha Port received 144,707 passengers and crew on 44 ships during the season according to Mwani Qatar. The record breaking number of tourist arrival has confirmed Doha Port's important role in boosting marine tourism revenues and transforming Qatar into a regional cruise hub. Cruise season runs from September to April in Qatar. A total of 65,675 visitors arrived on Qatar's shores during 2017/18 season, which was a 39% increase compared to the previous season. (Peninsula Qatar)
- Qatar Airways' inaugural flight touches down in Rabat Qatar Airways' first flight from Doha to Rabat landed on Wednesday at Rabat–Salé Airport, marking the airline's third gateway to Morocco. Qatar Airways flight QR1463, operated by a Boeing 787, was welcomed by a celebratory water cannon salute upon arrival in the Moroccan capital. (Peninsula Qatar)
- Oreedoo's subsidiary to pay interest to its GMTN holders –
  Ooredoo announces that Ooredoo International Finance
  Limited (OIFL), its wholly-owned subsidiary, pursuant to the
  terms and conditions of the notes and the final terms, will pay
  its global medium term note (GMTN) holders' interest payment
  on 24 June 2019. (QSE)
- SC: Workers to get back QR80mn in recruitment fees The Supreme Committee for Delivery & Legacy (SC) has stated the successful reimbursement of recruitment fees is one of its landmark achievements in the area of workers' welfare, as about 123 contractors and sub-contractors have agreed to pay back recruitment and relocation costs to their workers. As a result, more than 31,800 SC and non-SC workers will collectively receive over QR80mn as reimbursements over the next 36 months, according to the Supreme Committee, which has released its fourth Annual Workers' Welfare Progress Report for the period February 2018 - January 2019. The report outlines a number of key milestones, challenges and priorities of the SC "as part of its continued commitment to its 30,000 workforce in the country", the Qatar News Agency (QNA) stated. The reimbursement of recruitment fees is a first-ever initiative undertaken in the country. (Gulf-Times.com)
- QFC holds talks with sports industry leaders in New York The Qatar Financial Centre (QFC) and Aspire Zone Foundation engaged with high-profile global leaders in the sports industry during the Sport Business Summit at the Leaders New York event. During the three-day event, the QFC, Aspire Zone Foundation, and Qatar Development Bank jointly hosted a masterclass sponsored by the Sport Accelerator Qatar Sport

- Business District, entitled 'Tap into a \$20bn Future Sports Market in Qatar'. The workshop aims to highlight the wideranging opportunities for investment in Qatar's growing sports industry, which is expected to be valued at \$20bn by 2023. (Peninsula Qatar)
- Oatar Airways 2018 Sustainability Report details progress during blockade - Qatar Airways Group published its 2018 Sustainability Report, which details its development and progress in this crucial area. The report highlights the airlines' many achievements, despite the backdrop of the blockade imposed on the state of Qatar by some of its neighbors on June 5, 2017. During the reporting period, Qatar Airways became the first airline in the Middle East and just the fifth worldwide to secure accreditation to the highest level in the International Air Transport Association's (IATA) Environmental Assessment (IEnvA) program. Alongside this, Hamad International Airport successfully renewed its certification to Level 3 of the Airport Council International's (ACI) Airport Carbon Accreditation program. Qatar Airways Group's CEO, HE Akbar Al-Baker said, "Our commitment to a sustainable aviation industry is more resolute than ever, and we are delighted to continue to fly the flag for environmentally efficient aviation and for the state of Qatar. I am very proud of our resilience during the blockade, demonstrated by our continued level of achievement during the reporting period." (Gulf-Times.com)
- Over 300 aircraft worth over \$90bn on order for QA Qatar Airways (QA) has an order of over 300 aircraft worth more than \$90bn, according to its Sustainability Report 2018 released. The strong line up of new orders matches the unprecedented growth witnessed in past and firm expansion plans of the national carrier of Qatar, which is one of the fastest growing airlines the world. "At a time when Qatar Airways is experiencing unprecedented growth and expansion, the need for efficient, reliable and modern aircraft has never been greater," Akbar Al Baker, CEO, Qatar Airways Group, said in the report. (Peninsula Oatar)
- Elite Chairman: Qatar key exporter of high-quality recycled products - Qatar has emerged as one of the prime exporters of high-quality recycled products like reel Kraft paper, fluting, test liner, pulp paper, egg pallets and corrugated packing to countries around the world, Elite Paper Recycling Chairman, Abdullah Al Suwaidi has said. Speaking at a Memorandum of Understanding (MoU) signing ceremony as part of Elite Paper's 'Go Green Initiative Green Embassies' at the Embassy of Argentina in Doha, Suwaidi said that many environmentfriendly initiatives have been taken in Qatar to cater to the growing global demand for recycled paper Kraft. Adding value to waste in Qatar, Suwaidi said, Elite Paper Recycling alone recycles more than 60% of waste in the country. "Our products are manufactured out of 100% recycled waste paper using a state-of-the-art technology which adheres to strict environmental regulations and international standards. It is made entirely from post-consumer and post-industrial content and is recyclable and naturally biodegradable," he said. (Qatar Tribune)

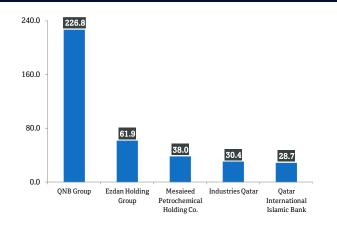
# **Qatar Stock Exchange**

# **Top Gainers**



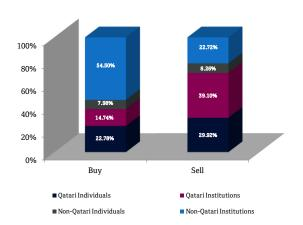
Source: Qatar Stock Exchange (QSE)

## Most Active Shares by Value (QR Million)



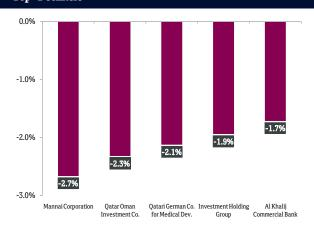
Source: Qatar Stock Exchange (QSE)

# **Investor Trading Percentage to Total Value Traded**



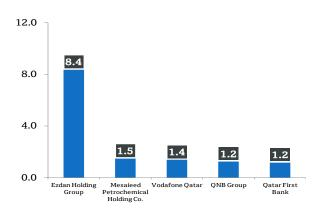
Source: Qatar Stock Exchange (QSE)

# Top Decliners



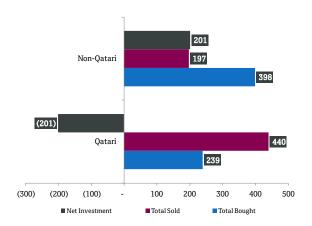
Source: Qatar Stock Exchange (QSE)

# Most Active Shares by Volume (Million)



Source: Qatar Stock Exchange (QSE)

# Net Traded Value by Nationality (QR Million)



Source: Qatar Stock Exchange (QSE)

# TECHNICAL ANALYSIS OF THE QSE INDEX



Source: Bloomberg

The QE Index closed 0.45% up from the week before, and closed at 10,319.33. We remain with the opinion that the 9,700 level is very critical to maintain; failure to do so would bring out the next support level at 9,200. We keep our next expected resistance level at 10,800 points.

#### **DEFINITIONS OF KEY TERMS USED IN TECHNICAL ANALYSIS**

RSI (Relative Strength Index) indicator – RSI is a momentum oscillator that measures the speed and change of price movements. The RSI oscillates between 0 to 100. The index is deemed to be overbought once the RSI approaches the 70 level, indicating that a correction is likely. On the other hand, if the RSI approaches 30, it is an indication that the index may be getting oversold and therefore likely to bounce back.

MACD (Moving Average Convergence Divergence) indicator – The indicator consists of the MACD line and a signal line. The divergence or the convergence of the MACD line with the signal line indicates the strength in the momentum during the uptrend or downtrend, as the case may be. When the MACD crosses the signal line from below and trades above it, it gives a positive indication. The reverse is the situation for a bearish trend.

Candlestick chart – A candlestick chart is a price chart that displays the high, low, open, and close for a security. The 'body' of the chart is portion between the open and close price, while the high and low intraday movements form the 'shadow'. The candlestick may represent any time frame. We use a one-day candlestick chart (every candlestick represents one trading day) in our analysis.

Doji candlestick pattern – A Doji candlestick is formed when a security's open and close are practically equal. The pattern indicates indecisiveness, and based on preceding price actions and future confirmation, may indicate a bullish or bearish trend reversal.

Shooting Star/Inverted Hammer candlestick patterns – These candlestick patterns have a small real body (open price and close price are near to each other), and a long upper shadow (large intraday movement on the upside). The Shooting Star is a bearish reversal pattern that forms after a rally. The Inverted Hammer looks exactly like a Shooting Star, but forms after a downtrend. Inverted Hammers represent a potential bullish trend reversal.

Doha Insurance         11.10         0.00         (15.20)         555         11.2         0.5         7.2           Qatar General Insurance & Reinsurance         40.59         0.00         (9.56)         3,552         17.0         0.6         2.5           Al Khaleej Takaful Insurance         16.47         3.78         91.73         420         14.6         0.8         3.0           Qatar Islamic Insurance         57.50         10.58         7.06         863         13.3         2.6         6.1           Insurance         16,838           United Development         13.80         1.17         (6.44)         4,886         10.7         0.5         7.2           Barw a Real Estate         35.60         (0.84)         (10.80)         13,853         7.2         0.7         7.0           Ezdan Real Estate         7.34         (1.48)         (43.45)         19,469         32.1         0.6         NA           Mazaya Qatar Real Estate Development         7.53         (0.79)         (3.46)         872         76.1         0.6         6.6           Real Estate         Oceanor         64.00         (0.67)         (14.67)         20,500         13.7         0.9         3.9<	Company Name	Price June 03	% Change WTD	% Change YTD	Market Cap. QR Million	TTM P/E	P/B	Div. Yield
Commercial Bank of Qatars	Qatar National Bank	186.00	(1.06)	(4.62)	171,798	13.1	2.7	3.2
Deba Bank   23,08   0,60   3,96   7,156   13,3   0,8   4.3	Qatar Islamic Bank	170.00	1.74	11.84	40,170	15.4	2.7	2.9
Al AH Bank	Commercial Bank of Qatar	48.40	4.20	22.87	19,589	13.5	1.2	3.1
Catar International Islamic Bank   73,44   1.29   11.83   11.192   13.3   2.1   5.4	Doha Bank	23.08	(0.60)	3.96	7,156	13.3	0.8	4.3
Catar International Islamic Bank   73,44   1.29   11.83   11.192   13.3   2.1   5.4	Al Ahli Bank	28.01		10.04	6,481	9.7	1.2	3.2
Alk Plag Bank	Qatar International Islamic Bank	73.94	1.29	11.83	11,192	13.3	2.1	5.4
Claster Fires Bank         4.20         0.48         2.94         840         NA         0.8         NA           National Loasing         7.67         1.32         (12.74)         380         34.6         0.5         6.5         0.8         NA         1.2         0.0         0.0         1.2         0.0         0.0         0.0         1.2         0.0	Masraf Al Rayan	37.00	2.21	(11.23)	27,750	12.9	2.3	5.4
National Leasing	Al Khaliji Bank	11.50	(1.71)	(0.35)	4,140	7.4	0.8	6.5
Delais Holdring	Qatar First Bank	4.20	0.48	2.94	840	N/A	0.8	N/A
Catar   Cornan Investment   S.47   (2.32)   2.43   172   67.6   0.6   0.5	National Leasing	7.67	1.32	(12.74)	380	34.6	0.5	
Salamic Including Group   20.39   (1.02)   (6.68)   115   846.5   0.8   NA   Banking and Financial Services   290,040   18.27   1.770   13.6   1.8   6.9   6.24   6.04	Dlala Holding	9.03	0.22	(9.70)	257	N/A	1.2	N/A
Semining and Financial Services   123,000   18,27   1,770   13,6   1.8   6.9	Qatar & Oman Investment	5.47	(2.32)	2.43	172	67.6	0.6	5.5
Zad Holding         123.00         0.00         18.27         1,770         13.6         1.8         6.9           Catar Germen Co. for Medical Devices         5.09         (2.12)         (10.07)         59         NA         1.5         NA           Salam International Investment         4.11         (0.24)         (5.08)         470         NA         0.4         NA           Medicare Group         59.49         1.19         (5.72)         1.1674         19.9         1.8         3.0           Catar Fuel         206.00         0.00         24.50         20.482         17.3         2.7         3.9           Catar Fuel         206.00         0.00         24.61         1.049         9.7         3.4         7.7         5.0         2.7         3.9           Qatar Meet and Livestock         55.27         (0.22)         (16.76)         1.049         9.7         3.4         7.7         5.0         2.7         5.9         3.9         2.66         (27.39)         1.820         15.4         2.2         6.0           Catar Mational Coment         65.50         3.97         10.08         4.281         13.2         1.4         7.6         6.1         4.2         2.5         6.5<	Islamic Holding Group	20.39	(1.02)	(6.68)	115	846.5	0.8	N/A
Catar German Co. for Medical Devices         5.09         (2.12)         (10.07)         59         NA         1.5         NA           Salam International Investment         4.11         (0.24)         (5.08)         470         NA         0.4         NA           Medicare Group         59.49         1.19         (5.72)         1.674         19.9         1.8         3.0           Catar Cinema & Film Distribution         19.90         0.00         4.63         125         14.1         0.9         7.5           Catar Fuel         20600         0.00         24.10         2.0482         17.3         2.7         3.9           Catar Cincima & Film Distribution         19.90         0.00         24.10         2.0482         11.3         2.7         3.9           Catar Cincima & Fuel         200         0.00         24.10         2.0482         11.4         0.9         7.5         0.0         7.5         0.0         7.5         0.0         7.5         0.0         7.5         0.0         7.5         0.0         7.5         0.0         7.5         0.0         7.5         0.0         1.0         1.2         6.5         0.0         7.7         0.0         4.2         1.0         1.0 </td <td>Banking and Financial Services</td> <td></td> <td></td> <td></td> <td>290,040</td> <td></td> <td></td> <td></td>	Banking and Financial Services				290,040			
Salam International Investment         4.11         (0.24)         (5.08)         470         NA         0.4         NA           Medicare Group         59.49         1.19         (5.72)         1.674         19.9         1.8         3.0           Catar Fuel         206.00         0.00         4.63         12.5         14.1         0.9         7.5           Catar Fuel         206.00         0.00         24.10         20.482         17.3         2.7         3.9           Catar Meat and Livestock         58.27         (0.22)         (16.76)         1.049         9.7         3.4         7.7           Al Meera Consumer Goods         140.99         (1.06)         (4.74)         2.820         15.4         2.2         6.0           Consumer Goods and Services         30,268         3.9         10.08         4.281         13.2         1.4         7.6           Catar National Cement         65.50         3.97         10.08         4.281         13.2         1.4         7.6           Quatar Mactions Group         2.18.1         (1.31)         (21.57)         2.712         15.7         1.0         3.4         7.6           Quatar Investions Group         2.18.1         (1.31)	Zad Holding	123.00	0.00	18.27	1,770	13.6	1.8	6.9
Medicare Group	Qatar German Co. for Medical Devices	5.09	(2.12)	(10.07)	59	N/A	1.5	N/A
Gatar Cinema & Film Distribution         19.90         0.00         4.63         125         14.1         0.9         7.5           Catar Fuel         206.00         0.00         24.10         20.482         17.3         2.7         3.9           Catar Meat and Livestock         58.27         (0.22)         (16.76)         1.049         9.7         3.4         7.7           Mannai Corp.         39.90         (2.66)         (27.39)         1,820         5.0         0.7         5.0           Al Meara Consumer Goods         140.99         (1.06)         (4.74)         2,820         15.4         2.2         6.0           Consumer Goods and Services         30,268           Gatar Mustrial Manufacturing         38.50         (0.65)         (9.84)         1,830         10.0         1.2         6.5           Catar National Cerrent         65.50         3.97         10.08         4,281         13.2         1.4         7.6           Catar National Cerrent         65.50         3.97         10.08         4,281         13.2         1.4         7.6           Catar Satar Mustrial Manufacturing         113.05         (0.83)         (15.39)         68.395         15.4         2.1         5.3	Salam International Investment	4.11	(0.24)	(5.08)	470	N/A	0.4	N/A
Qatar Fuel         206.00         0.00         24.10         20,482         17.3         2.7         3.9           Qatar Meat and Livestock         58.27         (0.22)         (16.76)         1,049         9.7         3.4         7.7         5.0           All Meera Consumer Goods         140.99         (1.06)         (2.73)         1,820         15.4         2.2         6.0           Consumer Goods and Services         30.268           Catar Mational Cement         66.50         3.97         10.08         4,281         13.2         1.4         7.6           Industries Qatar         113.05         (0.83)         (15.39)         68.395         15.4         2.1         5.3           Qatar Introsectors Group         21.81         (1.31)         (21.57)         2,712         15.7         1.0         3.4           Aamal         7.90         0.89         (10.63)         4,977         11.7         0.6         7.6           Gulf International Services         19.65         2.86         15.59         3,652         NA         1.0         NA           Alamal         7.90         0.89         (10.63)         4.97         11.7         0.6         7.6	Medicare Group	59.49	1.19	(5.72)	1,674	19.9	1.8	3.0
Qatar Fuel         206.00         0.00         24.10         20,482         17.3         2.7         3.9           Qatar Meat and Livestock         58.27         (0.22)         (16.76)         1,049         9.7         3.4         7.7         5.0           All Meera Consumer Goods         140.99         (1.06)         (2.73)         1,820         15.4         2.2         6.0           Consumer Goods and Services         30.268           Catar Mational Cement         66.50         3.97         10.08         4,281         13.2         1.4         7.6           Industries Qatar         113.05         (0.83)         (15.39)         68.395         15.4         2.1         5.3           Qatar Introsectors Group         21.81         (1.31)         (21.57)         2,712         15.7         1.0         3.4           Aamal         7.90         0.89         (10.63)         4,977         11.7         0.6         7.6           Gulf International Services         19.65         2.86         15.59         3,652         NA         1.0         NA           Alamal         7.90         0.89         (10.63)         4.97         11.7         0.6         7.6	Qatar Cinema & Film Distribution	19.90	0.00	4.63	125	14.1	0.9	7.5
Mannai Corp.         39.90         (2.66)         (27.39)         1,820         5.0         0.7         5.0           Al Meera Consumer Goods         140.99         (1.06)         (4.74)         2,820         15.4         2.2         6.0           Consumer Goods and Services         30,268           Qatar Mudstrial Manufacturing         38.50         (0.65)         (9.84)         1,830         10.0         1.2         6.5           Catar National Cement         65.50         3.97         10.08         4,281         13.2         1.4         7.6         5.3           Gatar Industries Qatar         113.05         (0.83)         (15.39)         68,395         15.4         2.1         5.3           Qatari Investors Group         21.81         (1.31)         (21.57)         2,712         15.7         1.0         3.4           Aarral         7.90         0.89         (10.63)         4,977         11.7         0.6         7.6           Gulf International Services         19.65         2.88         15.59         3.652         NN         1.0         NA           Mesaieed Petrochemical Holding         20.00         (0.88)         72.99         32.664         24.9         2.3         3		206.00	0.00	24.10	20,482	17.3	2.7	3.9
Mannai Corp.         39.90         (2.66)         (27.39)         1,820         5.0         0.7         5.0           Al Meera Consumer Goods         140.99         (1.06)         (4.74)         2,820         15.4         2.2         6.0           Consumer Goods and Services         30,268           Qatar Mudstrial Manufacturing         38.50         (0.65)         (9.84)         1,830         10.0         1.2         6.5           Catar National Cement         65.50         3.97         10.08         4,281         13.2         1.4         7.6         5.3           Gatar Industries Qatar         113.05         (0.83)         (15.39)         68,395         15.4         2.1         5.3           Qatari Investors Group         21.81         (1.31)         (21.57)         2,712         15.7         1.0         3.4           Aarral         7.90         0.89         (10.63)         4,977         11.7         0.6         7.6           Gulf International Services         19.65         2.88         15.59         3.652         NN         1.0         NA           Mesaieed Petrochemical Holding         20.00         (0.88)         72.99         32.664         24.9         2.3         3	Qatar Meat and Livestock	58.27	(0.22)	(16.76)	1,049	9.7	3.4	7.7
Consumer Goods and Services   30,268	Mannai Corp.	39.90		(27.39)	1,820	5.0	0.7	
Consumer Goods and Services   30,268		140.99	. ,	. ,		15.4	2.2	6.0
Qatar Industrial Manufacturing         38.50         (0.65)         (9.84)         1,830         10.0         1.2         6.5           Qatar National Cement         65.50         3.97         10.08         4,281         13.2         1.4         7.6           Industries Qatar         113.05         (0.83)         (15.39)         68.395         15.4         2.1         5.3           Qatar Investors Group         21.81         (1.31)         (21.57)         2,712         15.7         1.0         3.4           Qatar Electricity and Water         166.35         0.82         (10.08)         18,299         12.6         1.9         4.7           Aamal         7.90         0.89         (10.63)         4,977         11.7         0.6         7.6           Gulf International Services         19.65         2.88         15.59         3,652         N/A         1.0         N/A           Wesaieed Petrochemical Holding         26.00         (0.88)         72.99         32,664         24.9         2.3         3.1           Invesment Holding Group         5.57         (1.94)         13.91         462         7.7         0.6         4.5           Qatar Stalmaria         1.05         0.10	Consumer Goods and Services		,	,	•			
Qatar National Cement         65.50         3.97         10.08         4,281         13.2         1.4         7.6           Industries Catar         113.05         (0.83)         (15.39)         68,395         15.4         2.1         5.3           Qatar Investors Group         21.81         (1.31)         (21.57)         2.712         15.7         1.0         3.4           Catar Electricity and Water         166.35         0.82         (10.08)         18,299         12.6         1.9         4.7           Aamal         7.90         0.89         (10.63)         4,977         11.7         0.6         7.6           Gulf International Services         19.65         2.88         15.59         3.652         NA         1.0         NA           Messieed Petrochemical Holding         20.00         (0.88)         72.99         32,664         24.9         2.3         3.1           Invesment Holding Group         5.57         (1.94)         13.91         462         7.7         0.6         4.5           Qatar Aluminum Manufacturing         10.05         0.10         (24.72)         5,688         NA         NA         2.0           Qatar Aluminum Manufacturing         10.00         (1.520)	Qatar Industrial Manufacturing	38.50	(0.65)	(9.84)		10.0	1.2	6.5
Industries Qatar         113.05         (0.83)         (15.39)         68,395         15.4         2.1         5.3           Qatari Investors Group         21.81         (1.31)         (21.57)         2,712         15.7         1.0         3.4           Qatar Electricity and Water         166.35         0.82         (10.08)         18,299         12.6         1.9         4.7           Aamal         7.90         0.89         (10.63)         4,977         11.7         0.6         7.6           Gulf International Services         19.65         2.88         15.59         3,652         N/A         1.0         N/A           Mesaieed Petrochemical Holding         26.00         (0.88)         72.99         32,664         24.9         2.3         3.1           Invesment Holding Group         5.57         (1.94)         13.91         462         7.7         0.6         4.5           Catar Aluminum Manufacturing         10.05         0.10         (24.72)         5,608         N/A         N/A         2.0           Industrials         142,879           Qatar Insurance         35.05         0.14         (2.37)         11,48         18.9         1.5         4.3	•	65.50		, ,	•	13.2	1.4	
Qatar Investors Group         21.81         (1.31)         (21.57)         2,712         15.7         1.0         3.4           Qatar Electricity and Water         166.35         0.82         (10.08)         18,299         12.6         1.9         4.7           Aamal         7.90         0.89         (10.63)         4,977         11.7         0.6         7.6           Gulf International Services         19.65         2.88         15.59         3,652         NA         1.0         NA           Mesaieed Fetrochemical Holding         26.00         (0.88)         72.99         32,664         24.9         2.3         3.1           Invesment Holding Group         5.57         (1.94)         13.91         462         7.7         0.6         4.5           Qatar Aluminum Manufacturing         10.05         0.10         (24.72)         5,608         NA         NA         2.0           Industrials         11,448         18.9         1.5         4.3           Doha Insurance         35.05         0.14         (2.37)         11,448         18.9         1.5         4.3           Doha Insurance         11.10         0.00         (15.20)         555         11.2         0.5	Industries Qatar	113.05		(15.39)		15.4		
Qatar Electricity and Water         166.35         0.82         (10.08)         18,299         12.6         1.9         4.7           Aamal         7.90         0.89         (10.63)         4,977         11.7         0.6         7.6           Gulf International Services         19.65         2.88         15.59         3,652         N/A         1.0         N/A           Mesaieed Petrochemical Holding         26.00         (0.88)         72.99         32,664         24.9         2.3         3.1           Invesment Holding Group         5.57         (1.94)         13.91         462         7.7         0.6         4.5           Qatar Aluminum Manufacturing         10.05         0.10         (24.72)         5,608         N/A         N/A         2.0           Industrials         142,879         242,879         242,879         24,860         N/A         N/A         2.0           Industrials         142,879         142,879         24,879         24,879         24,879         24,879         24,879         24,879         24,879         24,879         24,879         24,879         11,9		21.81	, ,	, ,	•	15.7	1.0	
Aamal       7.90       0.89       (10.63)       4,977       11.7       0.6       7.6         Gulf International Services       19.65       2.88       15.59       3,652       N/A       1.0       N/A         Mesaieed Petrochemical Holding       26.00       (0.88)       72.99       32,664       24.9       2.3       3.1         Invesment Holding Group       5.57       (1.94)       13.91       462       7.7       0.6       4.5         Qatar Aluminum Manufacturing       10.05       0.10       (24.72)       5,608       N/A       N/A       2.0         Industrials       142,879         Qatar Insurance       35.05       0.14       (2.37)       11,448       18.9       1.5       4.3         Doha Insurance       11.10       0.00       (15.20)       555       11.2       0.5       7.2         Qatar General Insurance & Reinsurance       16.47       3.78       91.73       420       14.6       0.8       3.0         Qatar Islamic Insurance       57.50       10.58       7.06       863       13.3       2.6       6.1         Insurance       15.80       1.17       (6.44)       4,886       10.7       0.5 <td>Qatar Electricity and Water</td> <td>166.35</td> <td>, ,</td> <td>(10.08)</td> <td>18,299</td> <td>12.6</td> <td>1.9</td> <td>4.7</td>	Qatar Electricity and Water	166.35	, ,	(10.08)	18,299	12.6	1.9	4.7
Mesaieed Petrochemical Holding         26.00         (0.88)         72.99         32,664         24.9         2.3         3.1           Invesment Holding Group         5.57         (1.94)         13.91         462         7.7         0.6         4.5           Catar Aluminum Manufacturing         10.05         0.10         (24.72)         5,608         NA         NA         2.0           Industrials         142,879           Qatar Insurance         35.05         0.14         (2.37)         11,448         18.9         1.5         4.3           Doha Insurance         11.10         0.00         (15.20)         555         11.2         0.5         7.2           Qatar General Insurance         40.59         0.00         (9.56)         3,552         17.0         0.6         2.5           Al Khaleej Takaful Insurance         16.47         3.78         91.73         420         14.6         0.8         3.0           Qatar Islamic Insurance         57.50         10.58         7.06         863         13.3         2.6         6.1           Insurance         Insurance         16,838           United Development         13.80         1.17         (6.44)	,	7.90	0.89	, ,	4,977	11.7	0.6	
Mesaieed Petrochemical Holding         26.00         (0.88)         72.99         32,664         24.9         2.3         3.1           Invesment Holding Group         5.57         (1.94)         13.91         462         7.7         0.6         4.5           Catar Aluminum Manufacturing         10.05         0.10         (24.72)         5,608         NA         NA         2.0           Industrials         142,879           Qatar Insurance         35.05         0.14         (2.37)         11,448         18.9         1.5         4.3           Doha Insurance         11.10         0.00         (15.20)         555         11.2         0.5         7.2           Qatar General Insurance         40.59         0.00         (9.56)         3,552         17.0         0.6         2.5           Al Khaleej Takaful Insurance         16.47         3.78         91.73         420         14.6         0.8         3.0           Qatar Islamic Insurance         57.50         10.58         7.06         863         13.3         2.6         6.1           Insurance         Insurance         16,838           United Development         13.80         1.17         (6.44)	Gulf International Services	19.65	2.88	15.59	3,652	N/A	1.0	N/A
Qatar Aluminum Manufacturing         10.05         0.10         (24.72)         5,608         N/A         N/A         2.0           Industrials         142,879           Qatar Insurance         35.05         0.14         (2.37)         11,448         18.9         1.5         4.3           Doha Insurance         11.10         0.00         (15.20)         555         11.2         0.5         7.2           Qatar General Insurance & Reinsurance         40.59         0.00         (9.56)         3,552         17.0         0.6         2.5           Al Khaleej Takaful Insurance         16.47         3.78         91.73         420         14.6         0.8         3.0           Qatar Islamic Insurance         57.50         10.58         7.06         863         13.3         2.6         6.1           Insurance         16,838           United Development         13.80         1.17         (6.44)         4,886         10.7         0.5         7.2           Barwa Real Estate         35.60         (0.84)         (10.80)         13,853         7.2         0.7         7.0           Ezdan Real Estate         7.34         (1.48)         (43.45)         19,469         32.1<	Mesaieed Petrochemical Holding	26.00	(0.88)	72.99	•	24.9	2.3	
Industrials	Invesment Holding Group	5.57	(1.94)	13.91	462	7.7	0.6	4.5
Qatar Insurance       35.05       0.14       (2.37)       11,448       18.9       1.5       4.3         Doha Insurance       11.10       0.00       (15.20)       555       11.2       0.5       7.2         Qatar General Insurance & Reinsurance       40.59       0.00       (9.56)       3,552       17.0       0.6       2.5         Al Khaleej Takaful Insurance       16.47       3.78       91.73       420       14.6       0.8       3.0         Qatar Islamic Insurance       57.50       10.58       7.06       863       13.3       2.6       6.1         Insurance       16,838         United Development       13.80       1.17       (6.44)       4,886       10.7       0.5       7.2         Barw a Real Estate       35.60       (0.84)       (10.80)       13,853       7.2       0.7       7.0         Ezdan Real Estate       7.34       (1.48)       (43.45)       19,469       32.1       0.6       N/A         Mazaya Qatar Real Estate Development       7.53       (0.79)       (3.46)       872       76.1       0.6       6.6         Real Estate       39,080       0       0       0       0       0       0 <td>Qatar Aluminum Manufacturing</td> <td>10.05</td> <td>0.10</td> <td>(24.72)</td> <td>5,608</td> <td>N/A</td> <td>N/A</td> <td>2.0</td>	Qatar Aluminum Manufacturing	10.05	0.10	(24.72)	5,608	N/A	N/A	2.0
Doha Insurance         11.10         0.00         (15.20)         555         11.2         0.5         7.2           Qatar General Insurance & Reinsurance         40.59         0.00         (9.56)         3,552         17.0         0.6         2.5           Al Khaleej Takaful Insurance         16.47         3.78         91.73         420         14.6         0.8         3.0           Qatar Islamic Insurance         57.50         10.58         7.06         863         13.3         2.6         6.1           Insurance         16,838           United Development         13.80         1.17         (6.44)         4,886         10.7         0.5         7.2           Barw a Real Estate         35.60         (0.84)         (10.80)         13,853         7.2         0.7         7.0           Ezdan Real Estate         7.34         (1.48)         (43.45)         19,469         32.1         0.6         NA           Mazaya Qatar Real Estate Development         7.53         (0.79)         (3.46)         872         76.1         0.6         6.6           Real Estate         Oceanor         64.00         (0.67)         (14.67)         20,500         13.7         0.9         3.9<	Industrials				142,879			
Qatar General Insurance & Reinsurance       40.59       0.00       (9.56)       3,552       17.0       0.6       2.5         Al Khaleej Takaful Insurance       16.47       3.78       91.73       420       14.6       0.8       3.0         Qatar Islamic Insurance       57.50       10.58       7.06       863       13.3       2.6       6.1         Insurance       Insurance       16,838         United Development       13.80       1.17       (6.44)       4,886       10.7       0.5       7.2         Barwa Real Estate       35.60       (0.84)       (10.80)       13,853       7.2       0.7       7.0         Ezdan Real Estate       7.34       (1.48)       (43.45)       19,469       32.1       0.6       N/A         Mazaya Qatar Real Estate Development       7.53       (0.79)       (3.46)       872       76.1       0.6       6.6         Real Estate       39,080         Ooredoo       64.00       (0.67)       (14.67)       20,500       13.7       0.9       3.9         Vodafone Qatar       7.05       (0.14)       (9.73)       5,960       41.8       1.3       3.5         Telecoms	Qatar Insurance	35.05	0.14	(2.37)	11,448	18.9	1.5	4.3
Qatar General Insurance & Reinsurance       40.59       0.00       (9.56)       3,552       17.0       0.6       2.5         Al Khaleej Takaful Insurance       16.47       3.78       91.73       420       14.6       0.8       3.0         Qatar Islamic Insurance       57.50       10.58       7.06       863       13.3       2.6       6.1         Insurance       Insurance       16,838         United Development       13.80       1.17       (6.44)       4,886       10.7       0.5       7.2         Barwa Real Estate       35.60       (0.84)       (10.80)       13,853       7.2       0.7       7.0         Ezdan Real Estate       7.34       (1.48)       (43.45)       19,469       32.1       0.6       N/A         Mazaya Qatar Real Estate Development       7.53       (0.79)       (3.46)       872       76.1       0.6       6.6         Real Estate       39,080         Ooredoo       64.00       (0.67)       (14.67)       20,500       13.7       0.9       3.9         Vodafone Qatar       7.05       (0.14)       (9.73)       5,960       41.8       1.3       3.5         Telecoms	Doha Insurance	11.10	0.00	(15.20)	555	11.2	0.5	7.2
Qatar Islamic Insurance       57.50       10.58       7.06       863       13.3       2.6       6.1         Insurance       16,838         United Development       13.80       1.17       (6.44)       4,886       10.7       0.5       7.2         Barw a Real Estate       35.60       (0.84)       (10.80)       13,853       7.2       0.7       7.0         Ezdan Real Estate       7.34       (1.48)       (43.45)       19,469       32.1       0.6       N/A         Mazaya Qatar Real Estate Development       7.53       (0.79)       (3.46)       872       76.1       0.6       6.6         Real Estate       39,080         Ooredoo       64.00       (0.67)       (14.67)       20,500       13.7       0.9       3.9         Vodafone Qatar       7.05       (0.14)       (9.73)       5,960       41.8       1.3       3.5         Telecoms       26,461         Qatar Navigation (Milaha)       64.00       1.59       (3.04)       7,330       13.6       0.5       4.7         Gulf Warehousing       49.00       4.26       27.37       2,872       12.0       1.8       3.9	Qatar General Insurance & Reinsurance	40.59	0.00	(9.56)	3,552	17.0	0.6	
Qatar Islamic Insurance       57.50       10.58       7.06       863       13.3       2.6       6.1         Insurance       16,838         United Development       13.80       1.17       (6.44)       4,886       10.7       0.5       7.2         Barw a Real Estate       35.60       (0.84)       (10.80)       13,853       7.2       0.7       7.0         Ezdan Real Estate       7.34       (1.48)       (43.45)       19,469       32.1       0.6       N/A         Mazaya Qatar Real Estate Development       7.53       (0.79)       (3.46)       872       76.1       0.6       6.6         Real Estate       39,080         Ooredoo       64.00       (0.67)       (14.67)       20,500       13.7       0.9       3.9         Vodafone Qatar       7.05       (0.14)       (9.73)       5,960       41.8       1.3       3.5         Telecoms       26,461         Qatar Navigation (Milaha)       64.00       1.59       (3.04)       7,330       13.6       0.5       4.7         Gulf Warehousing       49.00       4.26       27.37       2,872       12.0       1.8       3.9	Al Khaleej Takaful Insurance	16.47	3.78	91.73	420	14.6	0.8	3.0
United Development 13.80 1.17 (6.44) 4,886 10.7 0.5 7.2  Barw a Real Estate 35.60 (0.84) (10.80) 13,853 7.2 0.7 7.0  Ezdan Real Estate 7.34 (1.48) (43.45) 19,469 32.1 0.6 N/A  Mazaya Qatar Real Estate Development 7.53 (0.79) (3.46) 872 76.1 0.6 6.6  Real Estate 39,080  Coredoo 64.00 (0.67) (14.67) 20,500 13.7 0.9 3.9  Vodaf one Qatar 7.05 (0.14) (9.73) 5,960 41.8 1.3 3.5  Telecoms 26,461  Catar Navigation (Milaha) 64.00 1.59 (3.04) 7,330 13.6 0.5 4.7  Gulf Warehousing 49.00 4.26 27.37 2,872 12.0 1.8 3.9  Qatar Gas Transport (Nakilat) 21.52 0.28 20.02 11,923 13.1 1.9 4.6  Transportation	Qatar Islamic Insurance			7.06	863	13.3		
Barw a Real Estate       35.60       (0.84)       (10.80)       13,853       7.2       0.7       7.0         Ezdan Real Estate       7.34       (1.48)       (43.45)       19,469       32.1       0.6       N/A         Mazaya Qatar Real Estate Development       7.53       (0.79)       (3.46)       872       76.1       0.6       6.6         Real Estate       39,080         Ooredoo       64.00       (0.67)       (14.67)       20,500       13.7       0.9       3.9         Vodaf one Qatar       7.05       (0.14)       (9.73)       5,960       41.8       1.3       3.5         Telecoms       26,461         Qatar Navigation (Milaha)       64.00       1.59       (3.04)       7,330       13.6       0.5       4.7         Gulf Warehousing       49.00       4.26       27.37       2,872       12.0       1.8       3.9         Qatar Gas Transport (Nakilat)       21.52       0.28       20.02       11,923       13.1       1.9       4.6         Transportation	Insurance				16,838			
Barw a Real Estate       35.60       (0.84)       (10.80)       13,853       7.2       0.7       7.0         Ezdan Real Estate       7.34       (1.48)       (43.45)       19,469       32.1       0.6       N/A         Mazaya Qatar Real Estate Development       7.53       (0.79)       (3.46)       872       76.1       0.6       6.6         Real Estate       39,080         Ooredoo       64.00       (0.67)       (14.67)       20,500       13.7       0.9       3.9         Vodaf one Qatar       7.05       (0.14)       (9.73)       5,960       41.8       1.3       3.5         Telecoms       26,461         Qatar Navigation (Milaha)       64.00       1.59       (3.04)       7,330       13.6       0.5       4.7         Gulf Warehousing       49.00       4.26       27.37       2,872       12.0       1.8       3.9         Qatar Gas Transport (Nakilat)       21.52       0.28       20.02       11,923       13.1       1.9       4.6         Transportation	United Development	13.80	1.17	(6.44)	4,886	10.7	0.5	7.2
Ezdan Real Estate       7.34       (1.48)       (43.45)       19,469       32.1       0.6       N/A         Mazaya Qatar Real Estate Development       7.53       (0.79)       (3.46)       872       76.1       0.6       6.6         Real Estate       39,080         Coredoo       64.00       (0.67)       (14.67)       20,500       13.7       0.9       3.9         Vodafone Qatar       7.05       (0.14)       (9.73)       5,960       41.8       1.3       3.5         Telecoms       26,461         Qatar Navigation (Milaha)       64.00       1.59       (3.04)       7,330       13.6       0.5       4.7         Gulf Warehousing       49.00       4.26       27.37       2,872       12.0       1.8       3.9         Qatar Gas Transport (Nakilat)       21.52       0.28       20.02       11,923       13.1       1.9       4.6         Transportation       22,124	Barw a Real Estate	35.60	(0.84)	, ,	13,853		0.7	
Mazaya Qatar Real Estate Development       7.53       (0.79)       (3.46)       872       76.1       0.6       6.6         Real Estate       39,080         Ooredoo       64.00       (0.67)       (14.67)       20,500       13.7       0.9       3.9         Vodafone Qatar       7.05       (0.14)       (9.73)       5,960       41.8       1.3       3.5         Telecoms         Qatar Navigation (Milaha)       64.00       1.59       (3.04)       7,330       13.6       0.5       4.7         Gulf Warehousing       49.00       4.26       27.37       2,872       12.0       1.8       3.9         Qatar Gas Transport (Nakilat)       21.52       0.28       20.02       11,923       13.1       1.9       4.6         Transportation       22,124	Ezdan Real Estate	7.34						
Real Estate         39,080           Ooredoo         64.00         (0.67)         (14.67)         20,500         13.7         0.9         3.9           Vodaf one Qatar         7.05         (0.14)         (9.73)         5,960         41.8         1.3         3.5           Telecoms           Qatar Navigation (Milaha)         64.00         1.59         (3.04)         7,330         13.6         0.5         4.7           Gulf Warehousing         49.00         4.26         27.37         2,872         12.0         1.8         3.9           Qatar Gas Transport (Nakilat)         21.52         0.28         20.02         11,923         13.1         1.9         4.6           Transportation         22,124	Mazaya Qatar Real Estate Development	7.53		. ,		76.1	0.6	6.6
Vodafone Qatar       7.05       (0.14)       (9.73)       5,960       41.8       1.3       3.5         Telecoms         Qatar Navigation (Milaha)       64.00       1.59       (3.04)       7,330       13.6       0.5       4.7         Gulf Warehousing       49.00       4.26       27.37       2,872       12.0       1.8       3.9         Qatar Gas Transport (Nakilat)       21.52       0.28       20.02       11,923       13.1       1.9       4.6         Transportation       22,124	Real Estate				39,080			
Telecoms         Qatar Navigation (Milaha)       64.00       1.59       (3.04)       7,330       13.6       0.5       4.7         Gulf Warehousing       49.00       4.26       27.37       2,872       12.0       1.8       3.9         Qatar Gas Transport (Nakilat)       21.52       0.28       20.02       11,923       13.1       1.9       4.6         Transportation       22,124	Ooredoo	64.00	(0.67)	(14.67)	20,500	13.7	0.9	3.9
Telecoms         Qatar Navigation (Milaha)       64.00       1.59       (3.04)       7,330       13.6       0.5       4.7         Gulf Warehousing       49.00       4.26       27.37       2,872       12.0       1.8       3.9         Qatar Gas Transport (Nakilat)       21.52       0.28       20.02       11,923       13.1       1.9       4.6         Transportation       22,124				. ,				
Qatar Navigation (Milaha)       64.00       1.59       (3.04)       7,330       13.6       0.5       4.7         Gulf Warehousing       49.00       4.26       27.37       2,872       12.0       1.8       3.9         Qatar Gas Transport (Nakilat)       21.52       0.28       20.02       11,923       13.1       1.9       4.6         Transportation       22,124			, ,					
Gulf Warehousing       49.00       4.26       27.37       2,872       12.0       1.8       3.9         Qatar Gas Transport (Nakilat)       21.52       0.28       20.02       11,923       13.1       1.9       4.6         Transportation       22,124		64.00	1.59	(3.04)	•	13.6	0.5	4.7
Qatar Gas Transport (Nakilat)       21.52       0.28       20.02       11,923       13.1       1.9       4.6         Transportation       22,124				, ,				
Transportation 22,124	e e e e e e e e e e e e e e e e e e e							4.6
•		232	3.23			70.1		
luatar Exchange 567 689	Qatar Exchange				567,689			

Source: Bloomberg

### Contacts

Saugata Sarkar, CFA, CAIA

Head of Research
Tel: (+974) 4476 6534
saugata.sarkar@qnbfs.com.ga

Mehmet Aksoy, PhD Senior Research Analyst Tel: (+974) 4476 6589 mehmet.aksoy@qnbfs.com.qa Shahan Keushgerian

Senior Research Analyst Tel: (+974) 4476 6509 shahan.keushgerian@qnbfs.com.ga

QNB Financial Services Co. W.L.L. Contact Center: (+974) 4476 6666 PO Box 24025 Doha, Qatar Zaid al-Nafoosi , CMT, CFTe

Senior Research Analyst Tel: (+974) 4476 6535 zaid.alnafoosi@qnbfs.com.qa

Disclaimer and Copyright Notice: This publication has been prepared by QNB Financial Services Co. W.L.L. ("QNB FS") a wholly-owned subsidiary of Qatar National Bank (Q.P.S.C.). QNB FS is regulated by the Qatar Financial Markets Authority and the Qatar Exchange. Qatar National Bank (Q.P.S.C.) is regulated by the Qatar Central Bank. This publication expresses the views and opinions of QNB FS at a given time only. It is not an offer, promotion or recommendation to buy or sell securities or other investments, nor is it intended to constitute legal, tax, accounting, or financial advice. QNB FS accepts no liability whatsoever for any direct or indirect losses arising from use of this report. Any investment decision should depend on the individual circumstances of the investor and be based on specifically engaged investment advice. We therefore strongly advise potential investors to seek independent professional advice before making any investment decision. Although the information in this report has been obtained from sources that QNB FS believes to be reliable, we have not independently verified such information and it may not be accurate or complete. QNB FS does not make any representations or warranties as to the accuracy and completeness of the information it may contain, and declines any liability in that respect. For reports dealing with Technical Analysis, expressed opinions and/or recommendations may be different or contrary to the opinions/recommendations of QNB FS Fundamental Research as a result of depending solely on the historical technical data (price and volume). QNB FS reserves the right to amend the views and opinions expressed in this publication at any time. It may also express viewpoints or make investment decisions that differ significantly from, or even contradict, the views and opinions included in this report. This report may not be reproduced in whole or in part without permission from QNB FS