

# Qatar Monthly Key Banking Indicators

May 2024

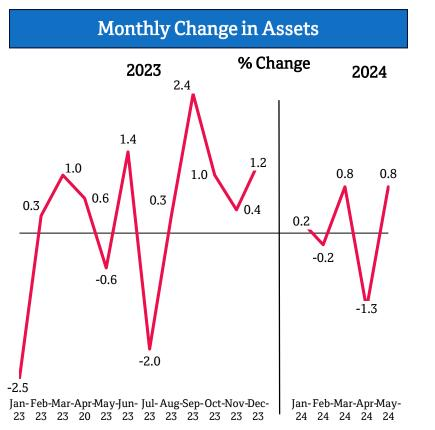
## Contents

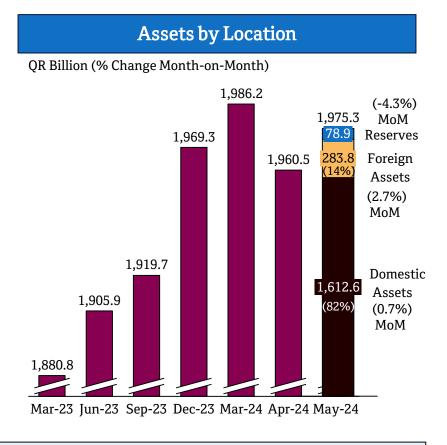
Commercial Banks Total Assets	3
Commercial Banks Credit Facilities	4
Commercial Banks Deposits	5
Loans to Deposits Ratio	6
Net Interbank Position	7
Key Monthly Banking Sector Statistics	8



## **Commercial Banks Total Assets**

#### As at May 2024

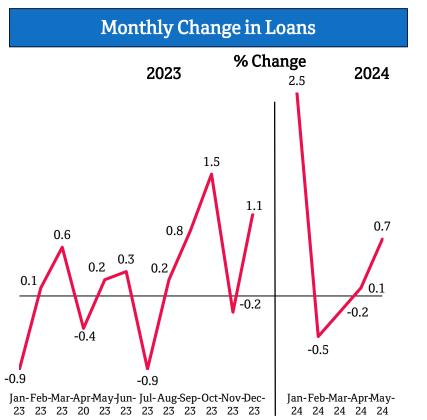


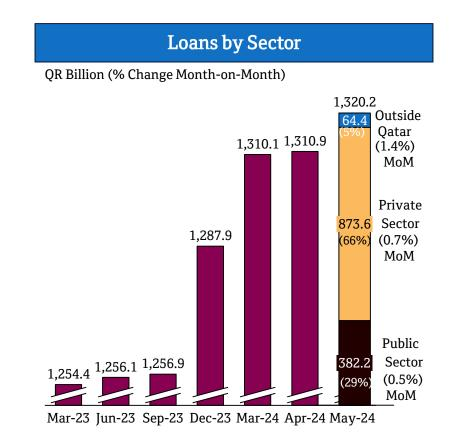


- Total Assets increased by 0.8% during May 2024 to reach QR1.975 trillion
- Total Assets gains in May 2024 was mainly due to a rise by 0.7% in Domestic Assets and 2.7% in Foreign Assets
- Total Assets was up by 0.3% in 2024, compared to a growth of 3.4% in 2023. Assets grew by an average 6.8% over the past five years (2019-2023)
- Liquid Assets to Total Assets moved lower to 30.1% in May 2024, compared to 30.3% in April 2024

## **Commercial Banks Credit Facilities**

### As at May 2024





• Loans went up by 0.7% during May 2024 to reach QR1,320.2bn

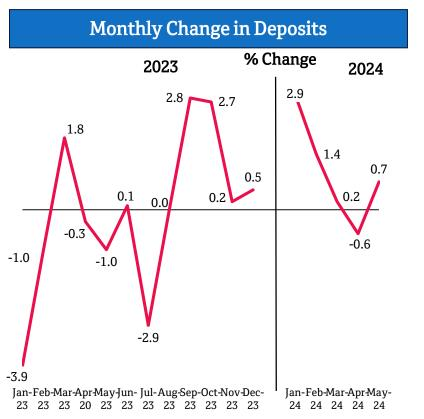
• Loans increase in May 2024 was mainly due to gains by 0.7% in the Private Sector and 0.5% in the Public Sector

- Loans increased by 2.5% in 2024, compared to a growth of 2.5% in 2023. Loans grew by an average 6.5% over the past five years (2019-2023)
- Loan Provisions to Gross Loans stood at 3.9% in both May and April 2024



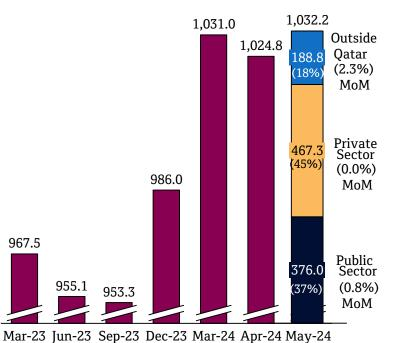
## **Commercial Banks Deposits**

#### As at May 2024



#### Deposits by Sector

QR Billion (% Change Month-on-Month)



• Deposits moved up 0.7% during May 2024 to reach QR1,032.2bn

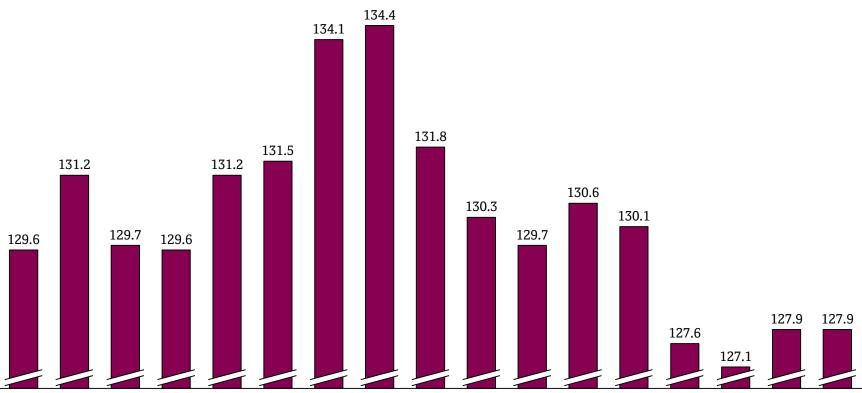
- Deposits increase in May 2024 was mainly due to a gain by 2.3% in Non-resident Deposits and by 0.8% in Public Sector Deposits
- Deposits increased 4.7% in 2024, compared to a decline by 1.3% in 2023. Deposits grew by an average 4.1% over the past five years (2019-2023)



## Loans to Deposits Ratio

#### As at May 2024

(%)



Jan-23 Feb-23 Mar-23 Apr-23 May-23 Jun-23 Jul-23 Aug-23 Sep-23 Oct-23 Nov-23 Dec-23 Jan-24 Feb-24 Mar-24 Apr-24 May-24

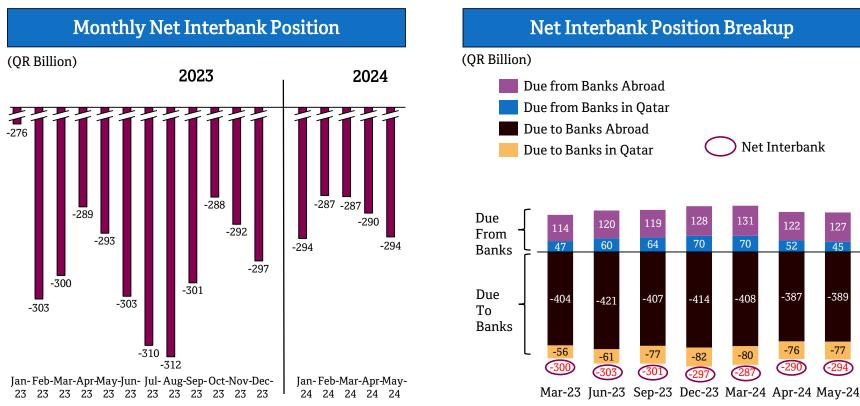
• Loans to Deposits ratio stood at 127.9% as at May 2024

• Loans went up by 0.7% in May 2024 to reach QR1,320.2bn, while Deposits moved up by 0.7% in May 2024 to reach QR1,032.2bn



## **Net Interbank Position**

### As at May 2024



- The Net Interbank Position remained negative at QR294bn as at May 2024
- Due from Banks totaled QR171.7bn as at May 2024
- Due to Banks totaled QR465.3bn as at May 2024
- Due to Banks Abroad reached a high of QR421.4bn in June 2023

127

45

-77

## **Key Monthly Banking Sector Statistics**

#### As at May 2024

(In QR mn)	Mar-23	Jun-23	Sep-23	Dec-23	Jan-24	Feb-24	Mar-24	Apr-24	May-24	Change MoM	Change 2024
Total Assets	1,880,766	1,905,866	1,919,657	1,969,348	1,974,265	1,969,588	1,986,190	1,960,519	1,975,290	0.8%	0.3%
Total Credit (Loans)	1,254,398	1,256,114	1,256,912	1,287,935	1,319,517	1,312,922	1,310,140	1,310,877	1,320,183	0.7%	2.5%
Total Deposits	967,472	955,107	953,349	985,984	1,014,325	1,028,647	1,031,034	1,024,807	1,032,152	0.7%	4.7%
Loan to Deposit Ratio	130%	132%	132%	131%	130%	128%	127%	128%	128%		
Credit Facilities (Geographic)											
Total Domestic Credit	1,196,160	1,198,361	1,201,501	1,231,950	1,264,025	1,257,558	1,254,801	1,247,371	1,255,818	0.7%	1.9%
Total International Credit	58,237	57,753	55,410	55,985	55,492	55,365	55,339	63,506	64,365	1.4%	15.0%
Domestic Credit Facilities - Public Sector											
Government	104,155	102,629	97,206	106,159	123,163	119,246	113,859	111,130	112,518	1.2%	6.0%
Government Institutions	243,778	239,127	235,678	239,331	246,060	246,112	247,438	248,410	249,259	0.3%	4.1%
Semi-Government Institutions	17,879	25,266	24,246	22,662	22,795	23,745	22,720	20,575	20,401	-0.8%	-10.0%
Total Domestic Public Sector Credit	365,812	367,022	357,129	368,152	392,018	389,103	384,018	380,114	382,178	0.5%	3.8%
Democratic One dia Destilition - Defects Oceanor											
Domestic Credit Facilities - Private Sector	171.017										
General Trade	171,843	174,079	177,399	183,394	186,197	185,197	185,820	186,905	188,417	0.8%	2.7%
Industry	17,489	17,570	16,506	16,034	15,964	15,936	15,817	15,060	14,990		-6.5%
Contractors	41,701	41,117	40,577	38,803	38,366	37,708	37,108	37,362	37,201	-0.4%	-4.1%
Real Estate	185,204	182,141	175,756	171,912	173,441	172,664	171,799	177,747	177,528		3.3%
Consumption & Others	166,032	169,864	176,405	181,518	184,772	182,026	182,647	178,325	176,842	-0.8%	-2.6%
Services	248,080	246,568	257,730	272,136	273,267	274,923	277,592	271,857	278,663		2.4%
Total Domestic Private Sector Credit	830,348	831,339	844,372	863,798	872,006	868,455	870,783	867,257	873,640	0.7%	1.1%
Deposit Details (Geographic)											
Resident Deposits	787,129	776,206	775,482	806,932	832,655	845,763	841,051	840,173	843,332	0.4%	4.5%
Non-resident Deposits	180,343	178,901	177,867	179,052	181,670	182,884	189,983	184,634	188,819	2.3%	5.5%
Deposits - Public Sector (Domestic)											
Government	96,458	90,829	85,769	97,003	110,915	111,702	112,952	118,377	117,303	-0.9%	20.9%
Government Institutions	196,162	184,355	182,054	192,611	198,802	203,395	208,359	206,660	211,748	2.5%	9.9%
Semi Government Institutions	38,506	49,430	49,131	53,019	51,231	53,863	48,336	47,949	46,958	-2.1%	-11.4%
Total Public Sector Deposit	331,126	324,613	316,955	342,634	360,948	368,960	369,647	372,986	376,009	0.8%	9.7%
Deposits - Private Sector (Domestic)											
Personal	235,719	238,263	245,204	246,383	251,597	254,687	257,233	258,752	260,024	0.5%	5.5%
Companies & Institutions	220,284	213,330	213,322	217,915	220,110	222,116	214,171	208,435	207,299	-0.5%	-4.9%
Total Private Sector Deposit	456,003	451,593	458,526	464,298	471,707	476,802	471,404	467,188	467,323	0.0%	0.7%

Source: QCB



#### Contacts

QNB Financial Services Co. W.L.L. Contact Center: (+974) 4476 6666 <u>info@qnbfs.com.qa</u> Doha, Qatar

Saugata Sarkar, CFA, CAIA Head of Research saugata.sarkar@qnbfs.com.qa

Shahan Keushgerian Senior Research Analyst shahan.keushgerian@qnbfs.com.qa

Phibion Makuwerere, CFA Senior Research Analyst phibion.makuwerere@qnbfs.com.qa

Roy Thomas Senior Research Analyst roy.thomas@qnbfs.com.qa

Dana Saif Al Sowaidi Research Analyst dana.alsowaidi@qnbfs.com.qa

#### qnbfs.com

Disclaimer and Copyright Notice: This publication has been prepared by QNB Financial Services Co. W.L.L. ("QNBFS") a wholly-owned subsidiary of Qatar National Bank (Q.P.S.C.). QNBFS is regulated by the Qatar Financial Markets Authority and the Qatar Exchange.

Qatar National Bank (Q.P.S.C.) is regulated by the Qatar Central Bank. This publication expresses the views and opinions of QNBFS at

a given time only. It is not an offer, promotion or recommendation to buy or sell securities or other investments, nor is it intended to constitute legal, tax, accounting, or financial advice. QNBFS accepts no liability whatsoever for any direct or indirect losses arising from use of this report. Any investment decision should depend on the individual circumstances of the investor and be based on specifically engaged investment advice. We therefore strongly advise potential investors to seek independent professional advice before making any investment decision. Although the information in this report has been obtained from sources that QNBFS believes to be reliable, we have not independently verified such information and it may not be accurate or complete. QNBFS does not make any representations or warranties as to the accuracy and completeness of the information it may contain, and declines any liability in that respect. For reports dealing with Technical Analysis, expressed opinions and/or recommendations may be different or contrary to the opinions/recommendations of QNBFS Fundamental Research as a result of depending solely on the historical technical data (price and volume). QNBFS reserves the right to amend the views and opinions expressed in this publication at any time. It may also express viewpoints or make investment decisions that differ significantly from, or even contradict, the views and opinions included in this report. This report may not be reproduced in whole or in part without permission from QNBFS.

COPYRIGHT: No part of this document may be reproduced without the explicit written permission of QNBFS.

